



U.S. PATENTS 8404076 & 8887578 & 9677921. JAPANESE PATENT 5602884. CHINESE PATENT ZL 201480046308.8. TAIWANESE PATENT 1657231. EUROPEAN UNION PATENT 3036083. OTHER PATENTS PENDING See www.malema.com/patents for latest information

Key Features

- Accuracy: ±1.5% of mass flow reading, unaffected by flow regime or variations to the velocity profile
- Fluid measurement performance is independent of fluid properties
- USP Class VI wetted materials
- Meets UPS 661.2 and USP 788.1 specification
- PEEK sensor is gamma irradiatable to 40 kGy
- Measurement to 2 g/min

* Other flow ranges available. Please consult Malema for more information



1/8" Barb Single-Use Sensors for 2 – 50 g/min

Description

The Malema Sensors[®] Ultra-Low Flow SumoFlo[®] CPFM-8103 series Single-Use Coriolis Mass Flow Meters are specifically designed for measuring liquids in bio-pharmaceutical and other applications requiring all gamma-stable wetted surfaces. Fluid contacting surfaces are made of unreinforced polyether ether ketone (PEEK) that meet USP Class VI, USP 661, and USP 788 standards. Sensors provide measurement of 2 – 50 g/min.

The CE compliant ultra-low flow SumoFlo® series Coriolis Mass Flow Meters include the single-use sensor assembly, supporting electronics, sensor mounting enclosure, and a graphical user interface (GUI). Temperature sensors provide feedback to the electronics that allow temperature compensation to ensure the mass flow accuracy regardless of temperature changes to the application fluid.

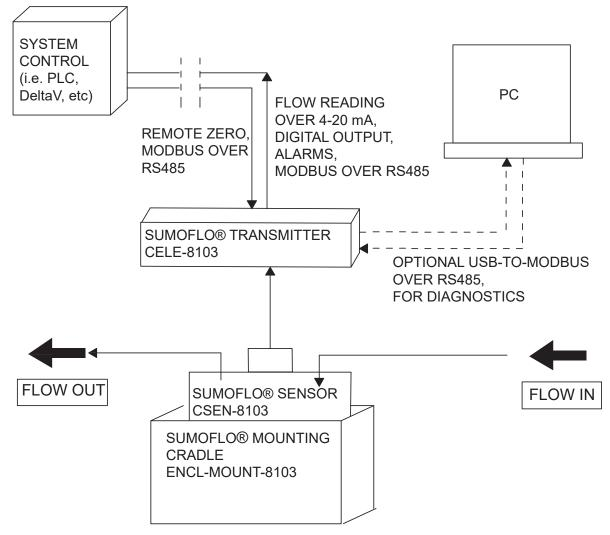
Measurement Principle

Fluid flows into the sensor consisting of one flow sensitive element which is vibrated relative to stationary position detectors – similar to the tines of a tuning fork. Fluid interacts with the sensor dynamically in such a way that the sensor's response is immune to the fluid's chemical and physical properties, flow regime, or variations in flow velocity profile. Fluid mass flow rate is determined by measuring the motion of the vibrating flow sensitive element.

Applications

- Chromatography
- Fluids with varying density or viscosity
- Depth Filtration
- Tangential Flow Filtration
- Pure water or ultra high purity chemicals





An ultra-low flow SumoFlo[®] CPFM-8103-series Coriolis flow meter consists of three components: the singleuse Coriolis flow sensor, the durable transmitter, and the durable mounting cradle, as well as the durable cables to connect the transmitter to the sensor and the transmitter to the system control device. When properly installed in the mounting cradle, the SumoFlo[®] flow meter meets CE specifications.

Optional durable components include a stand to mount the cradle for stand alone installation, an RS485-to-USB connector, and a Windows 10 Pro Laptop Computer running Malema's Coriolis GUI. Stand-alone remote displays for instantaneous flow rate and/or totalized flow are also available. Contact Malema for additional information if needed.

Sensor Style	Description	Electrical Connections	Fluid Connections		
С	Cradle-Mount Sensor	Top (same side as fluid connections)	Vertical		

Ultra-low Flow Single-Use Coriolis Flow Meter

Measurement Specifications

Model	8103-U08						
Accuracy	± 1.5% of reading or +/- 0.3 g/min, whichever is higher						
Temperature	Ambient: 0° – 50°C Fluid: 2° – 40°C						
Operating Pressure	30 psig (max.) (80 psig max upon request)						
Flow Range	2 – 50 g/min						

Note: Pressure drop at max. flow range = 10 psi in water (1 cP)

Material Specifications

Process Connections	1/8" barb connection*						
Wetted Materials	Unreinforced PEEK (Polyether ether ketone), Adhesive compliant with ISO 10993, 316L stainless steel. All polymeric wetted materials are USP Class VI compliant.						
Interconnecting Cable Length	Standard 3 m; Maximum up to 30 m						
Ingress Rating For Connectors	IP65						

*Consult the factory for other types of process connection options.

Electrical Specifications

Supply Voltage	24 V DC ±10%						
Power Consumption	Max 6 W						
Programming	Operator Parameter configuration through configuration port with a PC						
Analog Output Module	1x 4–20 mA, 2x 4–20 mA, 3x 4–20 mA,or 4x 4–20 mA; configurable as Mass Flow Rate, Temperature. Volumetric flow rate under development.						
Digital Input/Output Module	0x D/O, 1x D/O, or 2x D/O; Configurable as Frequency or Digital I/O						
Frequency Output	0 to 10 kHz proportional to flow rate						
Digital Output over MODBUS*	Mass Flow Rate, Temperature. Volumetric flow rate under development.						

* Requires CELE-8103 model configured for MODBUS communications.

Certifications/Compliances

USP Class VI Material Certification	CE Compliance via the following testing:				
USP 661.2 for Containers/Plastics	 1. EN61000-4-2: Electrostatic Discharge 2. EN61000-4-3: Radiated Immunity (and Radiated Emissions) 				
USP 788.1 for Containers/Plastics	 EN61000-4-4: Electrical Fast Transients EN61000-4-5: Surge – Power Line 				
Directive 2011/65/EU (RoHS)	5. EN61000-4-6: Conducted Immunity				

Mounting Orientation

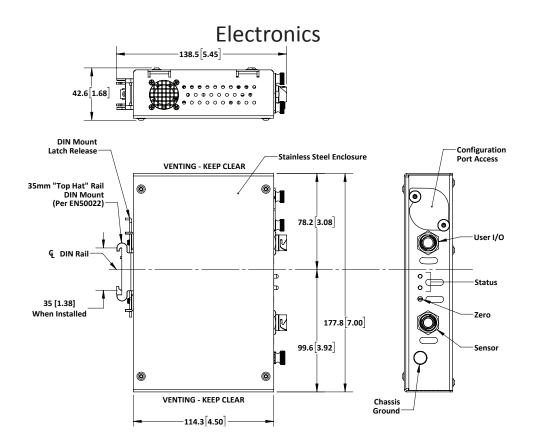
The Malema Sensors[®] SumoFlo[®] series Coriolis mass flow meters with range codes U08 should be mounted in a vertical orientation **ONLY**, with the fluid connections pointing up (see installation drawings). Mounting of the flow sensor in a stainless steel enclosure is required for CE compliance.

Malema	
SUMOFLO®	

CPFM-8103-U08

Dimensional Drawings

For reference only





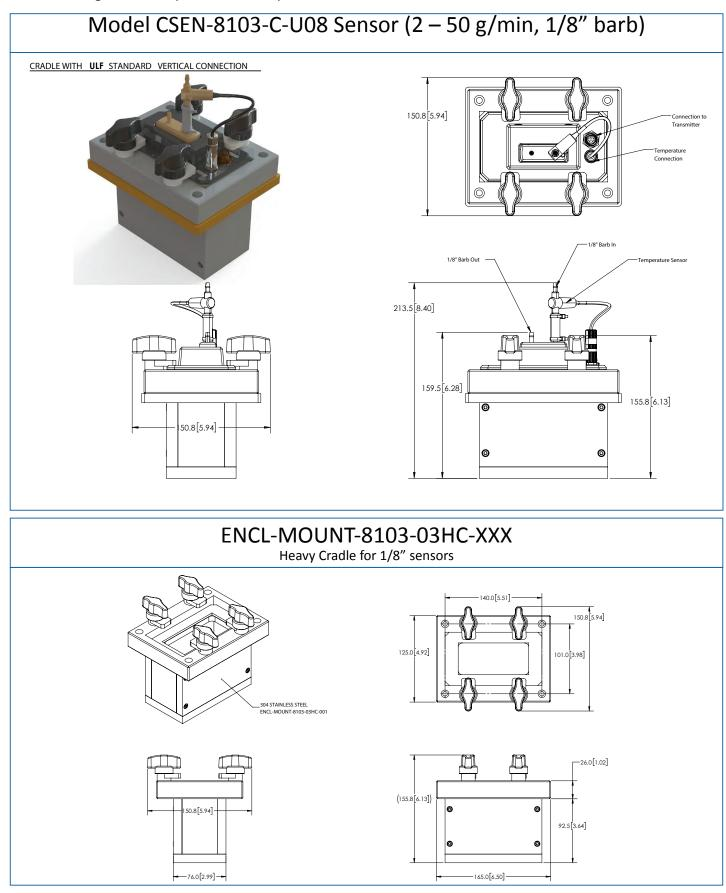
Malema SUMOFLO®

CPFM-8103-U08

Dimensional Drawings

For reference only

Note: Mounting Cradle is required for CE compliance



Malema SUMOFLO®

Hold-Up Volumes and Pressure Drop in Water

Model CSE	N-8103-C-U08					
Hold-Up Volume	0.3 ml					
Flow Rate	Pressure Drop					
5 g/min	0.025 psi					
10 g/min	0.10 psi (0.69 kPa)					
33.8 g/min	1.60 psi (4.90 kPa)					
45.25 g/min	2.40 psi (19.61 kPa)					

Ordering Information for Sensors

	Model	Order	ing Co	Description							
CSEN-8103 - * - ***		*	*	*	*	* -		***	PEEK Sensor		
Sensor Type C								CE Compliant Sensor			
-											
Range Code								2 – 50 g/min			
Temperature Sensor		w							External Temperature Sensor		
			0						No Sterilization		
Sterilization			1						Gamma Irradiated to 40 kGy		
			z						Other Requests (Consult Factory)		
				Α					1/8" Hose Barb		
Fluid Connections				В					1/8" Hose Barb with Tubing		
				*					Other Options Available. Please Consult Factory		
Mounting Orientation					V				Vertical (flow ports pointing upwards)*		
Calibrations and Outputs				1			Calibrated for Mass Flow Rate Only				
						-					
ХХХ								Unique PN Identifier			
* Factory recommended option											

Ordering Information for Mounting Cradles

Model O	rderi	ing Cod	le		Description					
ENCL-MOUNT-8103	ENCL-MOUNT-8103 - *** - ***				Mounting Cradle					
Size		U08			For use with Sensor Range Code U08					
		-								
					Unique PN Identifier					

CPFM-8103-U08

Ultra-low Flow Single-Use Coriolis Flow Meter

Ordering Information for Electronics

Model Ordering Code												Description				
CELE-8103	-	*	-	*	*	*	*	*	Х	Х	Х	-	***	Transmitter		
С														DIN Rail Mounting (Non Display Only; CE)		
										Custom (Consult Factory)						
			-													
N													Standard for Non-Temperature Comp Sensors			
Temperature Compensatio				т										Use with Temperature Comp Sensors		
compensatio				z										Custom (Consult Factory)		
					1									1x 4–20mA, 1x D/O		
					2									1x 4–20mA, 2x D/O		
Output					3									1x 4–20mA, 1x D/O, MODBUS (RS485)		
					8									2x 4–20 mA, 1x D/O, MODBUS (RS485)		
					Z							Custom (Consult Factory)				
I/O Cable						0								Standard I/O Cable		
I/O Cable						z								Custom (Consult Factory)		
I/O Cable Len	aath						Α							3 m		
I/O Cable Len	igin						Z							Custom (Consult Factory)		
Interconnecti	ina (able I	onath					Α						3 m		
merconnecti	ing c	able L	engu					z						Custom (Consult Factory)		
Measurement								х					For Use with Sensors Calibrated for Mass Flow Rate Only			
									х				Reserved for Factory			
											Х			Reserved for Factory		
												-				
													XXX	Unique PN Identifier		

© 2023 Malema Engineering Corporation. All rights reserved.

Malema Sensors and SumoFlo are registered trademarks of Malema Engineering Corporation. Malema, the Malema logo, Malema Engineering Corporation, and the SumoFlo logo are trademarks of Malema Engineering Corporation. All other trademarks are property of their respective owners.

Malema supplies this publication for informational purposes only. While every effort has been made to ensure accuracy, this publication is not intended to make performance claims or process recommendations. Malema does not warrant, guarantee, or assume any legal liability for the accuracy, completeness, timeliness, reliability, or usefulness of any information, product, or process described herein. We reserve the right to modify or improve the designs or specifications of our products at any time without notice. For actual product information and recommendations, please contact your local Malema representative.

Corporate Headquarters 1060 S Rogers Circle Boca Raton, FL 33487 P: (561) 995-0595 F: (561) 995-0622

Malema

SUMOFLO®

West Coast Headquarters 2329 Zanker Road San Jose, CA 95131 P: (408) 970-3419 F: (408) 970-3426 Asia Pacific Headquarters 35 Marsiling Industrial Estate 3, Unit #02-06 Singapore 739257 P: (65) 6482-3533 F: (65) 6484-4231

> malema.com DS.SUMOFLO:ULF/327110